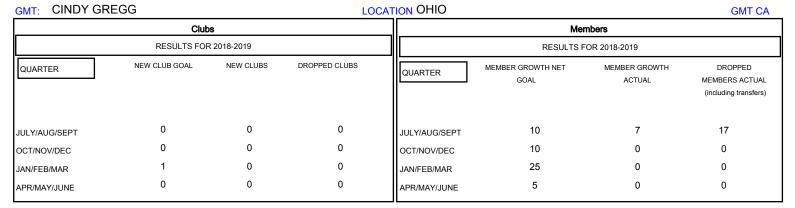
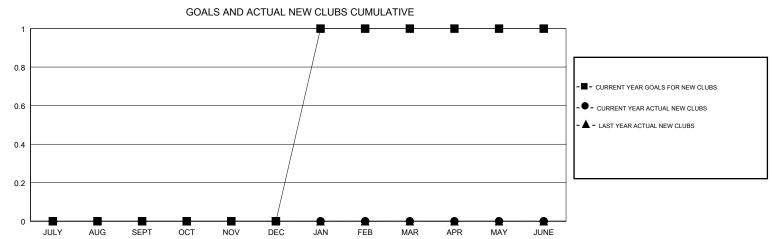


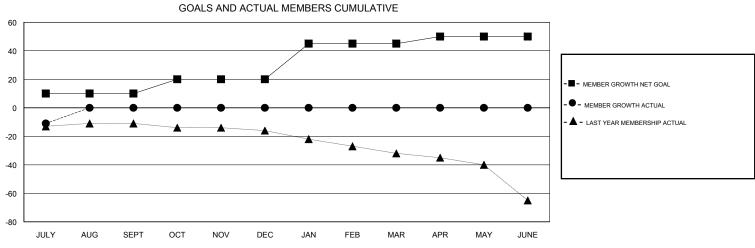
MONTHLY MEMBERSHIP PROGRESS REPORT

District 13 OH1

Results as of: 07/31/2018







DROPPED CLUBS: 0 DROPPED MEMBERS		3 CLUBS OF 58 ADDED 1 OR MORE NEW MEMBERS	GENDER DISTRIBUTION MALE 1,311 (79.55%) FEMALE 337 (20.45%) Women Percentage Fiscal Year Goal: 25%	
DECEASED	3	CLICK HERE FOR CUMULATIVE MEMBERSHIP DATA	TOTAL FAMILY UNIT MEMBERS	268
CLUB CANCELLED OTHER	0 14		FAMILY MEMBERS PAYING HALF	137
TOTAL	17		DUES	